
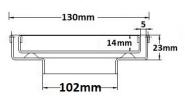




## ARCHITECTURAL GRATES + DRAINS



Code SQP100Ti20DN100Brass
Range Square
Grate Style Ti
Category Square Floor Waste
Channel Material Stainless Steel
Steel Grade 316



Grates longer than 1500mm supplied in sections. Tile Inserts longer than 1200mm supplied in sections. Channels over 3000mm supplied in sections with joiner. +/-2mm tolerance on dimensions.

# SQP100Ti20DN100B rass

### **Square Floor Waste**

**Square Floor waste with Tile Insert with Brass Finish** 

The SQP100Ti is a premium floor waste drain.

The SQ Range of floor waste units allow the integration of a standard floor waste with Stormtech linear drainage.

Tile Insert Floor waste measures 130mm x 130mm.


This waste is finished in brass.

It is suitable for tiles up to 12mm thick.

#### **SPECIFICATIONS + DIMENSIONS**

Channel Width130mmChannel Depth23mmLength(s)130mmOutlet SizeDN100

#### STORMTECH COLOUR FINISHES



Electroplate finishes subject to natural variation with time and local environment. Factors such as pools/surf beaches may require electropolishing. Contact us for suitability.

#### PRODUCT APPLICATIONS

Bathroom Drainage Hospitality Drainage Shower Drainage Multi-Residential Drainage

Copyright © Stormtech Pty Ltd. Patent 733361. Drawings not to scale, please use dimensions shown. Downloaded 08/05/2024 (please check for updates)





