

ARCHITECTURAL **GRATES + DRAINS** 



## 120SCSPSiMTL **Shower Screen Support**

The Shower Screen Support Grate & Channel including 120mm wide PS grate, with a 16mm screen support bar made from 316 Stainless Steel.

This multi-functional system provides support for both wall-hung shower screen and enclosed shower-screen units.

The dual-sided system drains on both sides of the shower screen and is suitable for use as the sole bathroom drain. Wall-to-wall installation allows simple dual fall across the bathroom for easy tiling. Available in Made-to-length drainage units or is fully customisable in width, length and outlet position.


Made from 316 Stainless Steel, the 120SCS is designed for flexibility, and ease of installation and exceeds all Australian Standards, is WaterMark certified and is exclusive to Stormtech protected by Patent Number: 2021904197.

## **SPECIFICATIONS + DIMENSIONS**

**Channel Width Channel Depth** Length(s) **Outlet Size** 

120mm 24mm As Required DN80, DN100

## STORMTECH COLOUR FINISHES



Electroplate finishes subject to natural variation with time and local environment. Factors

## **PRODUCT APPLICATIONS**

**Bathroom Drainage** Aged / Health Care Drainage **Commercial Drainage** Hospitality Drainage Shower Drainage Multi-Residential Drainage

Special Needs Drainage




Visit **stormtech.com.au** for tools + inspiration.

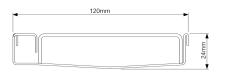
such as pools/surf beaches may require electropolishing. Contact us for suitability.

Copyright © Stormtech Pty Ltd. Patent 733361. Drawings not to scale, please use dimensions shown. Downloaded 08/05/2024 (please check for updates)





Code 120SCSPSiMTL Range Shower Screen Support Grate Style PS Category Made-to-Length Channel Material Stainless Steel Steel Grade 316



Grates longer than 1500mm supplied in sections. Tile Inserts longer than 1200mm supplied in sections. Channels over 3000mm supplied in sections with joiner. +/-2mm tolerance on dimensions