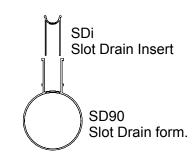
SD90 Slot Drain Installation

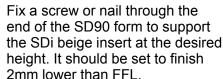



Concrete installation

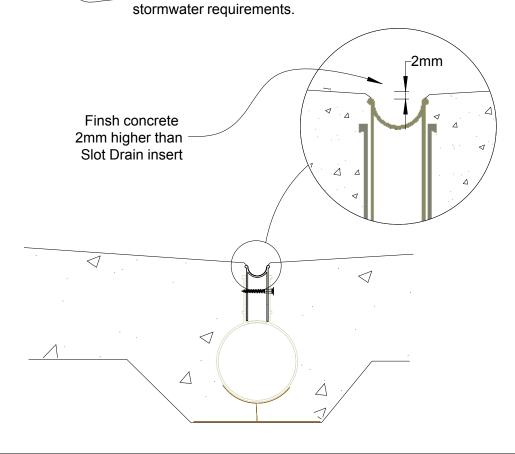
INTAKE

10mm holes @ 50mm0.7 L/s. metre 13mm holes @ 50mm1.1.0 L/s. metre 12mm Open slot = 2.0 L/s. metre 25mm Open slot = 4.0 L/s. metre













SD90331082015TC